

#### Office of Institutional Analysis

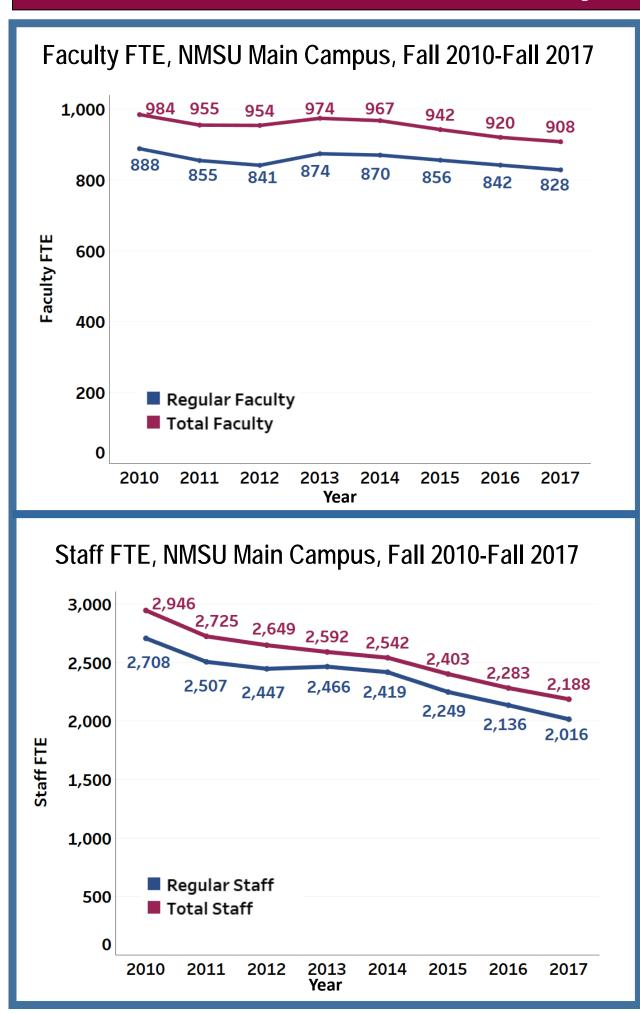
Website: oia.nmsu.edu

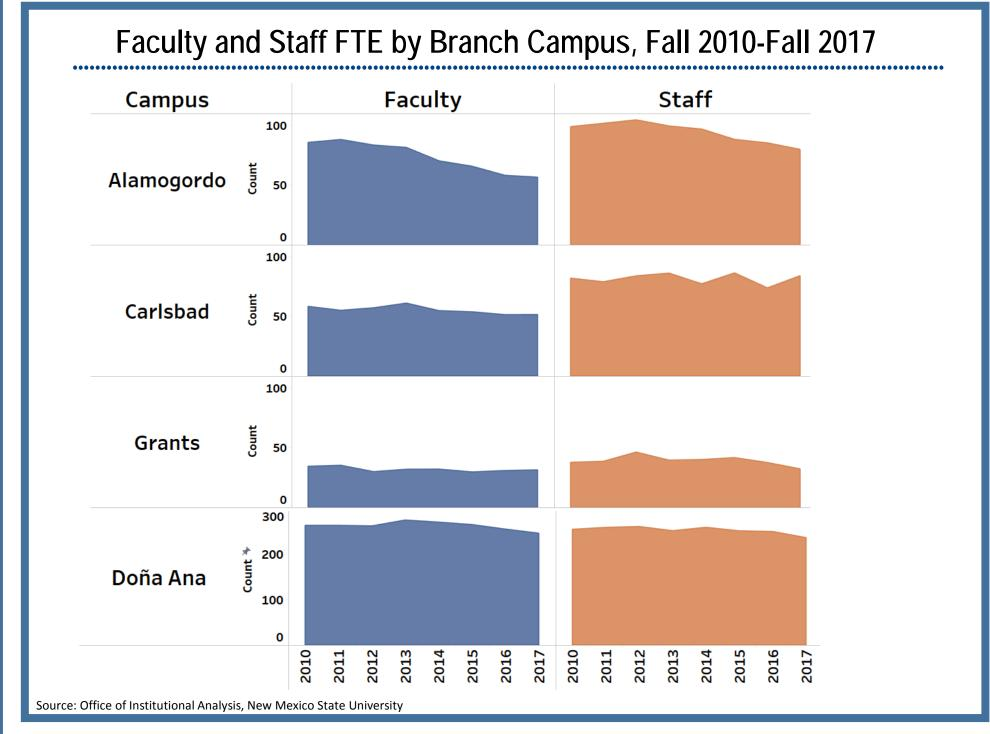
Data Requests: oia.nmsu.edu/data-requests/ (575) 646-1720

# **NMSU Data Snippets**

Tuesday, January 9, 2018

### Trends in Faculty and Staff Counts - All NMSU Campuses





Regular Faculty FTE compared to Temporary Faculty FTE by Campus, Fall 2017

Campus	Regular Faculty	Temporary Faculty
Alamogordo	37	19
Carlsbad	38	13
Doña Ana	127	118
Grants	13	18
Las Cruces	828	79

Source: Office of Institutional Analysis, New Mexico State University, OIA Employee Database, November drops



#### Office of Institutional Analysis

Website: oia.nmsu.edu

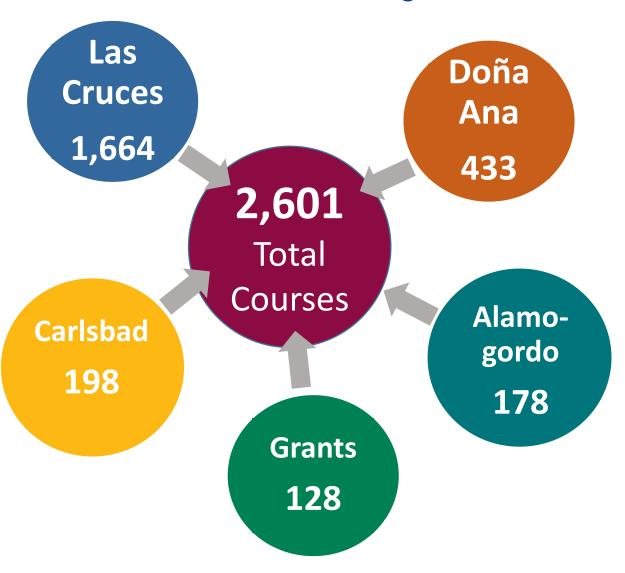
Data Requests: oia.nmsu.edu/data-requests/ (575) 646-1720

# **NMSU Data Snippets**

Tuesday, January 9, 2018

## Faculty and Staff Course Data- All NMSU Campuses

### Number of Courses\* Taught Fall 2017



By the Numbers

Average Class\* Size Fall 2017

Alamogordo 13.2

Carlsbad 13.1

Doña Ana 19

Grants 10.7

Las Cruces 34.4

Courses Taught in One Fall that were NOT Taught in the Other Fall:

Fall 20	)12	Fall 2017
Alamogordo	104	45
Carlsbad	46	92
Doña Ana	147	82
Grants	57	55
Las Cruces 775		569

Note: \*Number of courses, not sections

Note: \*Lower division courses

14 NMSU Doña Ana Branch Faculty
Teach on Multiple Campuses

108 NMSU Main Campus Staff Teach

56 Doña Ana Branch Staff Teach