
NEW MEXICO STATE UNIVERSITY QUICK FACTS 2023-2024



BE BOLD. Shape the Future.[®] Office of Institutional Analysis



Delivering Solutions. Creating Change.

As New Mexico's land-grant institution, we are a comprehensive research university dedicated to teaching, research, public service and outreach. We are a global community of talented students, faculty and staff engaged in research and creative activities that positively impact the lives of our citizens. Our renowned faculty and researchers seek fresh solutions to the challenges of today. Relevant hands-on opportunities mean our students are job ready when they graduate. As a NASA Space Grant College and a Hispanic and minority serving institution, we are proud to work alongside our many partners as we shape the future of New Mexico.

- Ranked as a **TOP-TIER UNIVERSITY**, U.S. News & World Report Best Colleges for 2023 National Universities
- Several graduate programs ranked in the TOP 200 AMONG THE 2024 BEST GRADUATE SCHOOLS, U.S. News & World Report
- Several NMSU online education programs ranked among the **TOP IN THE NATION**, 2022 U.S. News & World Report Best Online Education Programs
- Designated a **FIRST-GEN FORWARD INSTITUTION**, Center for First-Generation Student Success, 2022-23
- **A TOP 100 INSTITUTION** for Hispanics, The Hispanic Outlook on Education Magazine, October 2023 issue



COLLEGES: Agricultural, Consumer and Environmental Sciences; Arts and Sciences; Business; Engineering; Health, Education and Social Transformation; Honors; Graduate School.

COMMUNITY COLLEGES: Academic, vocational/technical and continuing education programs at our community colleges in Alamogordo, Doña Ana County and Grants.

NMSU GLOBAL: With over 70 affordable, accredited degree and certification programs, NMSU Global Campus offers flexible education options that prepare professionals with cutting-edge skills today for tomorrow's careers.

COOPERATIVE EXTENSION: With educational and administrative locations in every county, we continue to provide the people of New Mexico with practical, research-based knowledge and programs to improve their quality of life.

RESEARCH: Our strategic research areas of strength address global challenges with local implications.

- Artificial Intelligence and Machine Learning
- Biomedical Science
- Energy, Environment and Water
- Food Production, Safety, Science and Security
- Transforming STEM Education
- Cybersecurity
- Quantum Information Science
- Space Commercialization

We are classified as an R2: doctoral university with high research activity by the Carnegie Foundation for the Advancement of Teaching. The university is ranked in the top 22 percent of all institutions in terms of federal research and development expenditures and third in research expenditures among High Hispanic Enrollment Institutions without a medical school by NSF Higher Education Research and Development.

HEADCOUNTS

Total NMSU Unduplicated Student Headcount: 21,797

Headcount by Campus

	Students*	Faculty**	Staff**
Alamogordo	1,088	69	71
Doña Ana County	6,849	393	288
Grants	834	52	30
Las Cruces	14,779	1,090	2,394

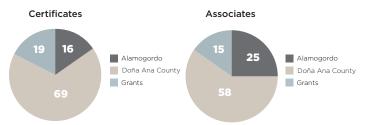
*Student enrollment as of Fall 2023 Census, September 1, 2023.

**Employee counts as of September 15, 2023.

NUMBER OF DEGREE PROGRAMS Las Cruces Campus

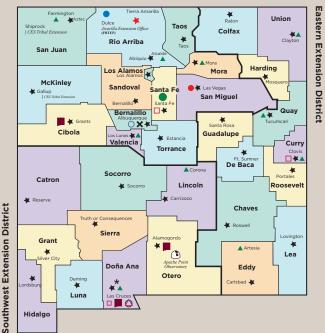


Community Colleges



Our Statewide Reach

The state's land-grant institution, New Mexico State University has a presence in every county, serving a multicultural population through teaching, research and service.



Northern Extension District

Facility Locations

- Admissions Office
- Agricultural Science and Research Centers
- Apache Point Observatory
- 🔷 Arrowhead Center
- Carlsbad Environmental Monitoring and Research Center
- Cooperative Extension Service District Offices
- County Extension Offices
- 🔻 County Extension Satellite Office

- Federally Recognized Tribes Extension Program (FRTEP)
- Extension and Research Youth Agricultural Science Center
- 🗙 NMSU Albuquerque Center
- NMSU Campuses
- Santa Fe Ranch Demonstration Site
- Tribal Extension Offices
- ★ University Government Affairs

LAS CRUCES CAMPUS

Enrollment By College*

Underg	raduate	%	Graduate	%	Total
Agricultural, Consumer and Environmental Sciences	1,308	10.8	228	8.6	1,536
Arts and Sciences	4,470	36.9	685	25.7	5,155
Business	1,576	13.0	229	8.6	1,805
Engineering	1,826	15.1	356	13.4	2,182
Health, Education and Social Transformation	2,721	22.5	1,109	41.6	3,830
Graduate	N/A	N/A	59	2.2	59
Community Colleges**	212	1.8	N/A	N/A	212
Total	12,113	100	2,666	100	14,779

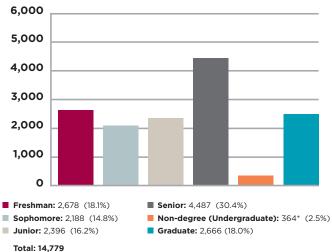
*Based on primary major only.

**Community College students enrolled in at least one course at NMSU

Las Cruces campus.







Headcount By Class

*Non-degree includes Post-Baccalaureate and Dual-Credit students.

LAS CRUCES CAMPUS



Headcount by Gender

	Number	%
Male	6,058	41.0
Female	8,644	58.5
Not Reported	77	0.5
Total	14,779	100

Headcount by Enrollment Status*

	Number	%
Full-time	11,412	77.2
Part-time	3,367	22.8
Total	14,779	100

*Based on enrollment and primary campus.

Headcount by Level

	Number	%
Undergraduate	12,113	82.0
Graduate	2,666	18.0
Total	14,779	100

Percentages rounded to the nearest tenth.

Headcount by Ethnicity

	Number	%
Two or More Races	428	2.9
American Indian/ Alaskan Native	377	2.6
Asian	203	1.4
Black or African American	392	2.7
Native Hawaiian or Other Pacific Islander	24	0.2
Hispanic	8,513	57.6
White	3,923	26.5
Race and/or Ethnicity Unknown	99	0.7
Non-US Resident	820	5.5
Total	14,779	100

2022-2023 Degrees Awarded (Summer, Fall, Spring)*

	Number	%
Associate	0	0
Bachelor's	2,407	71.7
Graduate Certificate	77	2.3
Master's	748	22.3
Education Specialist	8	0.2
Doctorate	115	3.4
Total	3,355	100

*As of August 30, 2023.

Note: Some students may have earned more than one certificate/degree.

2023-2024 Tuition and Required Fees per Semester*

Per semester	In-State	<i>Out-of-State</i>
Las Cruces Campus		
Undergraduate	\$3,833.52	\$12,385.52
Graduate	\$3,109.14	\$9,530.64
NMSU Global		
Undergraduate	\$4,744.80	\$4,744.80
Graduate	\$3,999.60	\$3,999.60

*Based on 12 credits for an undergraduate and 9 credits for a graduate student.



Headcount by Enrollment Status

	Fu	Full-Time*		Part-Time*		
	Number	%	Number	%		
Alamogordo	289	26.6	799	73.4	1,088	
Doña Ana County	2,898	42.3	3,951	57.7	6,849	
Grants	205	24.6	629	75.4	834	
Total	3,392	38.7	5,379	61.3	8,771	

*Based on Fall 2023 Census enrollment and primary campus.

Headcount by Gender

		Male	le Female		Not Reported		Total
	Number	%	Number	%	Number	%	
Alamogordo	365	33.5	706	64.9	17	1.6	1,088
Doña Ana County	2,713	39.6	4,071	59.4	65	0.9	6,849
Grants	272	32.6	552	66.2	10	1.2	834
Total	3,350	38.2	5,329	60.8	92	1.0	8,771





2022-2023 Degrees Awarded (Summer, Fall, Spring)*

	Certificates		Associates		
	Number	%	Number	%	Total
Alamogordo	19	22.4	66	77.6	85
Doña Ana County	381	29.4	915	70.6	1,296
Grants	37	40.7	54	59.3	91

*As of August 30, 2023.

Note: Some students may have earned more than one certificate/degree.

2023-2024 Tuition and Required Fees per Semester*

Per semester	In-District	Out-of-District	Out-of-State
Alamogordo	\$1,068	\$1,260	\$2,796
Doña Ana County	\$921	\$1,119	\$2,940
Grants	\$1,068	\$1,188	\$2,136

*Based on 12 credits.

COMMUNITY COLLEGE CAMPUSES

Headcount by Ethnicity*

Alamogordo	Number	%
Two or More Races	47	4.3
American Indian/Alaskan Native	38	3.5
Asian and Native Hawaiian/Other		
Pacific Islander [†]	20	1.8
Black or African American	24	2.2
Hispanic	543	49.9
White	387	35.6
Race and/or Ethnicity Unknown	13	1.2
Non-US Resident	16	1.5

Doña Ana County	Number	%
Two or More Races	123	1.8
American Indian/Alaskan Native	130	1.9
Asian and Native Hawaiian/Other		
Pacific Islander ⁺	64	1.0
Black or African American	128	1.9
Hispanic	4,823	70.4
White	1,310	19.1
Race and/or Ethnicity Unknown	121	1.8
Non-US Resident	150	2.2

[†]Asian and Native Hawaiian/Other Pacific Islander have been combined due to low counts.

Grants	Number	%
Two or More Races	18	2.2
American Indian/Alaskan Native	244	29.3
Asian and Native Hawaiian/Other		
Pacific Islander [†]	5	0.6
Black or African American	13	1.6
Hispanic	373	44.7
White	150	18.0
Race and/or Ethnicity Unknown	14	1.7
Non-US Resident	17	2.0



Recreational Activities

At New Mexico State University, students, faculty and staff as well as our community members enjoy a variety of recreational, athletic and cultural events. From cheering on our student-athletes during one of their exciting games to watching a rousing performance at the exquisite ASNMSU Center for the Arts, we have something for everyone.

Athletics

NMSU is a member of Conference USA, an NCAA Division I athletic conference based in Dallas, Texas.

Arts and Recreation

18-hole golf course Art galleries Athletic fields Climbing wall Concerts Conference center Films Fitness center Museums Opera and symphony Professional theater Running track Swim center Tennis center TV and radio stations Visiting speakers



Administration

Jay Gogue Interim President of the NMSU System

Alan Shoho Provost and Chief Academic Officer

Monica Torres

Chancellor, NMSU System Community Colleges

Leslie Cervantes Chief of Staff, President's Office

Luis A. Cifuentes

VP, Research, Creativity and Strategic Initiatives

Teresa Maria Linda Scholz VP, Equity, Inclusion and Diversity

> **Renay M. Scott** VP, Student Success

Sherry Kollmann Chancellor, Global Campus





GETTING IN TOUCH

New Mexico State University

P.O. Box 30001 Las Cruces, NM 88003-8001 575-646-0111 TTY 800-659-8331 nmsu.edu

New Mexico State University Community Colleges

Alamogordo

2400 Scenic Drive Alamogordo, NM 88310 575-439-3600 TTY 575-439-3719 alamogordo.nmsu.edu

Grants

1500 Third Street Grants, NM 87020 505-287-6678 grants.nmsu.edu

Doña Ana County

2800 Sonoma Ranch Blvd. Las Cruces, NM 88011 575-527-7500 Toll-free in New Mexico only: 800-903-7503 dacc.nmsu.edu